Quick Guide to Use and Master Amazon TV Fire Stick

The Amazon Fire TV Stick is a popular streaming device that allows you to access a wide range of content on your TV. It's a small and affordable device that's easy to set up and use. In this quick guide, we'll introduce you to the Amazon Fire TV Stick and show you how to use it to watch movies, TV shows, and more.

Setting Up Your Fire Stick

Setting up your Fire Stick is easy. Simply plug it into an HDMI port on your TV and then connect it to your Wi-Fi network. Once you're connected, you'll be able to start streaming content.



HOW TO SET UP AMAZON'S FIRE TV STICK: Quick guide to use and master Amazon's TV Fire Stick

by Maggie Weldon

 $\uparrow \uparrow \uparrow \uparrow \uparrow \uparrow \uparrow 5$ out of 5 Language : English : 7603 KB File size Text-to-Speech : Enabled Screen Reader : Supported Enhanced typesetting: Enabled Word Wise : Enabled Print length : 12 pages Lending : Enabled



Here are the steps on how to set up your Fire Stick:

1. Plug the Fire Stick into an HDMI port on your TV. 2. Connect the Fire Stick to a power source using the included USB cable. 3. Turn on your TV and switch to the HDMI input that the Fire Stick is plugged into. 4. Follow the on-screen instructions to complete the setup process.

Installing Apps

Once you've set up your Fire Stick, you can start installing apps. There are a wide variety of apps available for the Fire Stick, including streaming apps, games, and more.

To install an app, simply go to the Amazon Appstore and search for the app you want to install. Once you've found the app, click on the "Install" button to start the installation process.

Streaming Content

Once you've installed the apps you want to use, you can start streaming content. To start streaming content, simply open the app and start browsing the content that's available.

Here are some of the most popular streaming apps for the Fire Stick:

* Netflix * Hulu * Amazon Prime Video * Disney+ * HBO Max * YouTube

Using Voice Commands

The Fire Stick comes with a built-in voice remote that you can use to control your Fire Stick with your voice. To use voice commands, simply press the voice button on the remote and say the command you want to execute.

Here are some examples of voice commands you can use with the Fire Stick:

* "Alexa, play The Mandalorian." * "Alexa, search for comedies." * "Alexa, open YouTube." * "Alexa, pause." * "Alexa, rewind."

Tips and Tricks

Here are a few tips and tricks to help you get the most out of your Fire Stick:

* Use the Fire Stick remote to control your TV. The Fire Stick remote can be used to control the volume, power, and other functions of your TV. * Add your favorite apps to the home screen. You can add your favorite apps to the home screen for quick and easy access. * Use the Fire Stick to listen to music. The Fire Stick can be used to listen to music from a variety of streaming services. * Use the Fire Stick to play games. The Fire Stick can be used to play a variety of games, both free and paid. * Use the Fire Stick to browse the web. The Fire Stick can be used to browse the web using the built-in web browser.

The Amazon Fire TV Stick is a great way to access a wide range of content on your TV. It's a small and affordable device that's easy to set up and use. With the Fire Stick, you can watch movies, TV shows, listen to music, play games, and more.

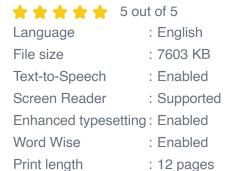
We hope this quick guide has helped you get started with using your Amazon Fire TV Stick. If you have any questions, please feel free to leave a comment below.



HOW TO SET UP AMAZON'S FIRE TV STICK: Quick guide to use and master Amazon's TV Fire Stick


by Maggie Weldon

Lending






: Enabled



Violin Is Easy: A Comprehensive Guide for Beginners

The violin is a beautiful and enchanting instrument that has captivated musicians for centuries. Its rich, expressive sound can soar from delicate...



The True Story Of The Ivy League Cowboys Who Raided The Asian Markets For.

In the early 2000s, a group of Ivy League graduates embarked on a daring adventure that would forever change the face of international finance. These young men, known as...